

Simrad R5000 IMO/Solas Type Approved Radar Systems





www.navico.com/commercial

R5000 Radar Systems

SIMRAD R5000 Radar Systems feature a modular plug & play design making it easy to create a cost effective and scalable state-of-the-art system, with an intuitive interface designed for ease of use. Providing you a more powerful way to navigate safely in severe weather while protecting your vessel and the SIMRAD

environment.



SRT LAN X-Band

Type-Approved X-Band Radar Solutions

X-Band radar delivers high-resolution coverage with optimal target separation. We offer type-approved X-Band radar solutions for use aboard CAT 1 and CAT 2 SOLAS vessels, including high speed craft (HSC). Choose from a 12 or 25 kilowatt up-mast transceiver for simple and cost-effective installation, or a 25-kilowatt down-mast transceiver for enhanced serviceability and resistance to harsh environmental conditions. Open array antennas are available in 6, 9, and 12-foot diameters to suit a variety of operational requirements and vessel sizes.

SRT LAN S-Band

Type-Approved S-Band Radar Solutions

S-Band radar serves as a secondary system aboard SOLAS vessels of 3,000 GT and above, and offers superior target detection to X-Band radar in poor weather conditions such as rain or fog. We offer IMO type-approved S-Band radar solutions for use aboard CAT 1 and CAT 2 vessels, including high speed craft (HSC). A lightweight 12-foot open array antenna is paired with a 30-kilowatt S-Band transceiver; the transceiver is available in an up-mast configuration for simple and cost-effective installation, or down-mast configuration for enhanced serviceability and resistance to harsh environmental conditions.

FEATURES

- Solutions available to suit CAT 1 (H) and CAT 2 (H) SOLAS vessels
- Modern user interface with intuitive keypad and trackball controls
- 24 and 27-inch widescreen display options (category dependent)
- Modular system for ease of installation
- Create multi-radar and multi-station systems
- Fast commissioning by advanced automatic sharing data function
- Instantaneous tracking data display of up to 100 radar targets and 300 AIS targets

R5000 Radar Approvals

Size of ship/craft	Under 500 gt	500 gt to 10000 gt and HSC<10000 gt	All ships/craft ≥10000 gt	Simrad R5000
CATEGORIES OF SHIPS	CAT 3	CAT 2 CAT 2H	CAT 1 CAT 1H	CAT 1 CAT 1H CAT 2 CAT 2H
Auto-acquisition of targets	NO	NO	YES	YES
Minimum acquired radar target capacity	20	30	40	100
Minimum activated AIS targets	20	30	40	300
Minimum sleeping AIS target capacity	100	150	200	300

X-Band

- X-Band radar offers high resolution and optimal target separation
- 6, 9, and 12-foot open array antennas are available to suit a range of vessels
- Choose from a 12 or 25 kW up-mast transceiver, or 25 kW down-mast option

S-Band

- S-Band radar offers superior target detection to X-Band in harsh weather conditions
- Lightweight 12-foot open array antenna
- 30 kW up-mast or down-mast transceiver

OTHER RADAR APPROVALS

- EC Marine Equipment Directive (MED)
- United States Coast Guard (USGC)
- China Classification Society (CCS) (approval pending)
- Russian Maritime Register of Shipping (RS) (approval pending)
- FCC / IC (approval pending) ISO 9001

Easy to use R5000 Control Station



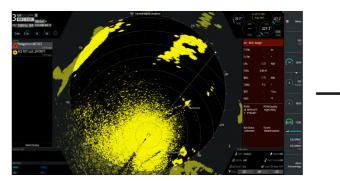


▶ M5027 CAT 1 Part no. 000-12726-001

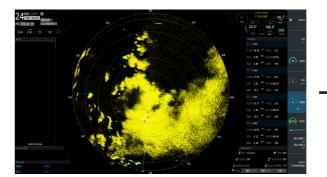
M5024 CAT 2 Part no. 000-11781-001

Simrad R5000 systems feature a modern interface with intuitive keypad and trackball controls for unparalleled ease of use. When paired with a 24- or 27-inch widescreen display, the advanced series gives operators constant access to key information, alerts, and settings without distracting from the central PPI. This same interface is used across the complete series of Simrad X-Band and S-Band solutions, offering a consistent experience for operators of multi-radar systems.

Advanced Digital Signal Processing



Adjust the radar image with a simple double-click. Sea and Rain anti-clutter controls has manual and an innovative automatic mode, the manual Sea anti-clutter system includes predefined reduction filters for Calm, Moderate and Rough sea state conditions, the auto rain anti-clutter includes an autodaptive algorithm filter to the current weather condition.



The quality of the target tracking is immune to radar user settings. Boasting instantaneous tracking-data display of up to 100 radar targets, and a background target-tracking capacity of 2,500 in all kinds of weather and sea conditions.

Easy to use Navigation Tools





AIS Targets Tracking Zones The system can display up to Allows for automatic 300 AIS targets, of which 100 acquisition of radar and AIS targets when they enter can be activated to provide additional information in a user defined zone.

Trial Manoeuvre Dynamically shows final target positions at the end of adiusted own-ship Heading, Speed and ROT settings.

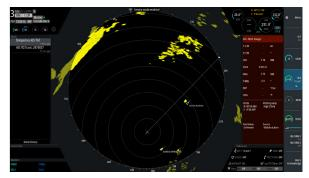









02000+05000Trackball Part no. 000-13958-001 Part no. 000-14278-001









Target Trails Indicates the target movement by leaving an afterglow, the length represents the time it takes for the trails to fade out.



Past Positions Indicates the Past Positions of each AIS and tracking targets. The dots behind the target represent its position in the multiple of a time selected by the user.

Easy to Install



The cutting-edge R5000 series is designed for plug & play, pre-wired installation without comprising system architecture, flexibility and product durability. Each Radar processor is connected to the radar transceiver via a pre-wired, thin and easy to route Ethernet cable.



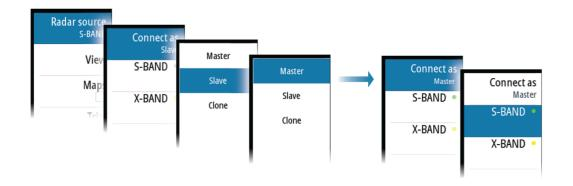
System Configuration

The new R5000 will be available in six different packaged systems for CAT 1 and CAT 2 requirements. Alternatively, R5000 series offers the possibility to pair the M5024 or M5027 Control Station with all kind of up-mast or down-mast radar sensors.

Part Number	Description
000-14618-001	R5024 12U/6X CAT 2 Radar System
000-14619-001	R5024 25U/6X CAT 2 Radar System
000-14620-001	R5027 25U/6X CAT 1 Radar System
000-14621-001	R5027 25U/9X CAT 1 Radar System
000-14622-001	R5024 30U/12S CAT 2 Radar System
000-14623-001	R5027 30U/12S CAT 1 Radar System

Advanced Interswitch Capability

Multiple R5000 processors can be networked together to create multi-radar systems, and to provide access to radar from multiple stations. Any networked station can control any connected radar system, offering both flexibility and redundancy.



MASTER

A master control station has full control of a radar sensor.

There can be only one master for each sensor at a given time. A control station has to release its master status before another control station can be set to master mode.

SLAVE

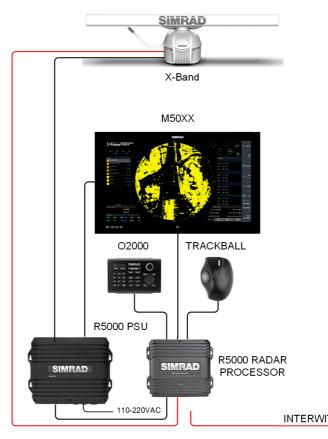
A slave control station has restricted control of the radar sensor. There can be max 3 slaves for each radar sensor simultaneously.

CLONE

A clone control station mirrors a selected control station's display. A clone cannot control a radar sensor.

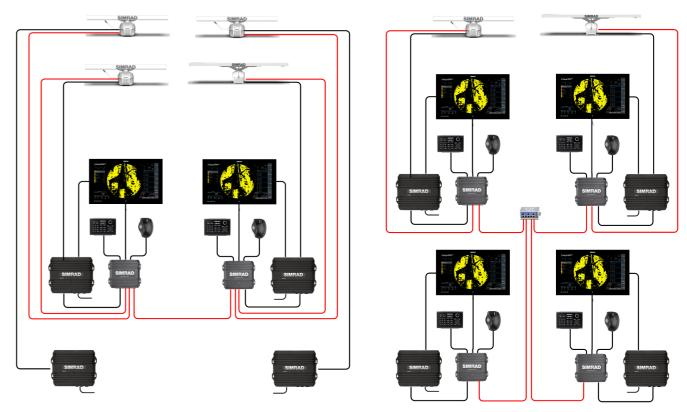
System Diagrams

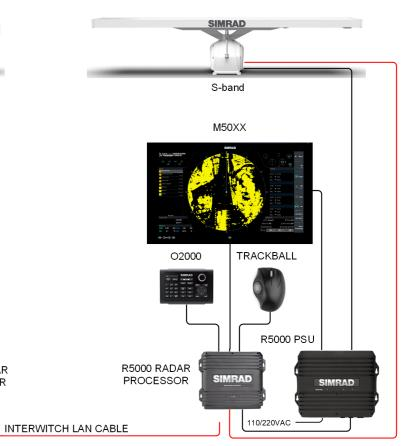
Single Radar Systems



X-Band up-mast system

Multiple Radar Sensors



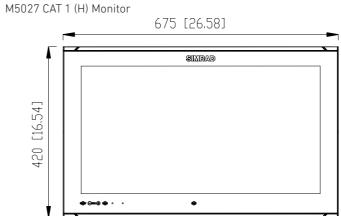


S-Band up-mast system

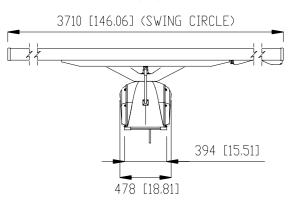
Multiple Radar Control Stations

Dimensions

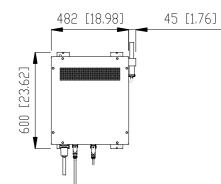
SRT LAN X-Band Antenna Group (up-mast or down-mast) SERVICE POSITION ANTENNA SWING CIRCLE 40] FORWARD ANTENNA SWING CIRCLE ANTENNA MM 1010 inches [27. 696 ANTENNA 6FT 364 [14.35] 812 [31,96] 466 [18.36] 536 [21.09] 698 [27,47]



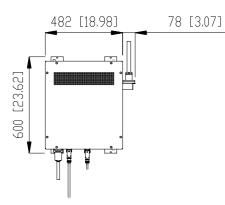
SRT LAN S-Band Antenna Group (up-mast or down-mast)

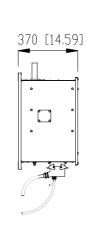


SRT LAN X-Band down-mast Transceiver



SRT LAN S-Band down-mast Transceiver





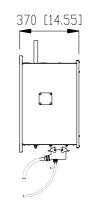
654 [25.75]

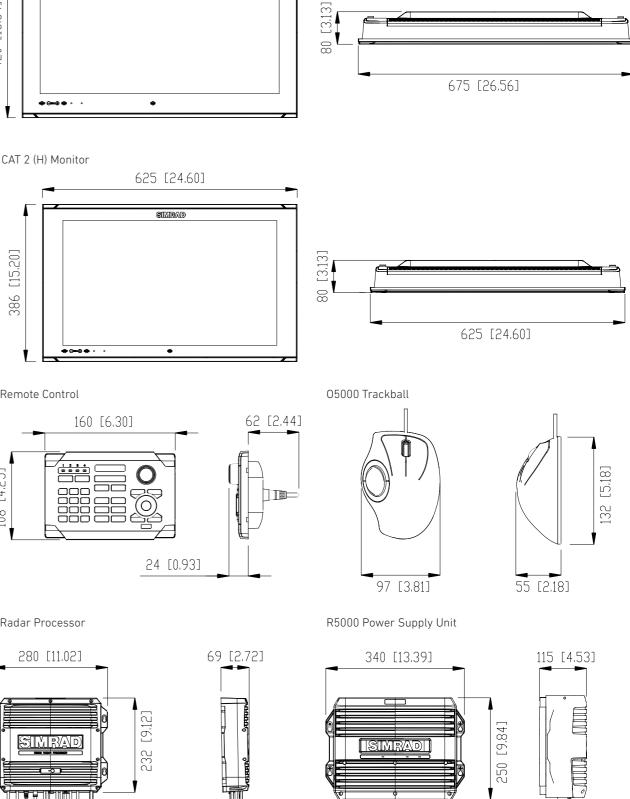
FORWARD

908 [35.77]

[30,

65

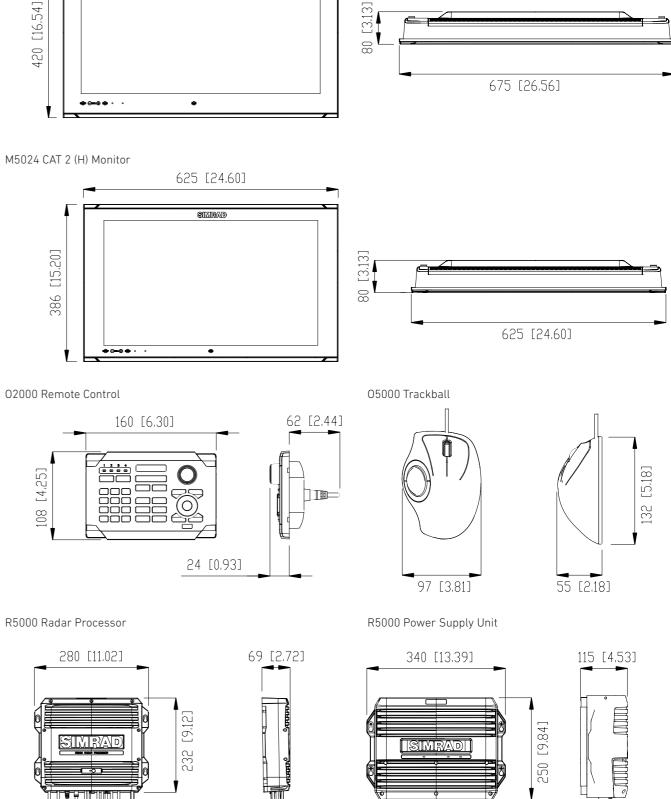


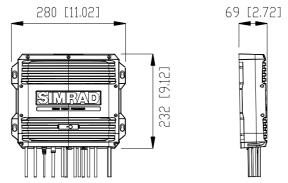


Ŭ,

壨

02000 Remote Control





SPECIFICATIONS

	M5024	M5027		X-BAND		S-BAND	
IMO Display category	CAT 2(H)	CAT 1(H)	Nominal peak power (kW):	12 or 25 up-1	mast, 25	30 up-mast	and
TFT Active Matrix Panel diagonal (inch)	24 27			down-mast		down-mast	
Native resolution (pixels)	1920 x 1080		Operating frequency (MHz):	9410 ± 30		3050 ± 30	
Screen glass	Anti-reflective and anti-fingerprint coating, optically bonded		Pulse length (ns):	60 (25kW, 30Kw) 80 (12kW) – 250 – 800			
			PRF (with 3 alternative PRF sets) (Hz)	3000 (3040, 2900, 3100) – 1500 (1520, 1450, 1550) – 750 (760, 725, 775)			
RADAR DISPLAY FEATURES			Modulator:	MOSFET tech			
Minimum Range (m)	< 40		IF amplifier:	Logarithmic			
Range discrimination (m)	< 40		IF bandwidth (MHz):	Loguittinito			
Range Accuracy (m)	1% of the maximum range of the scale in use or 30m, which is the greater		- short pulse: - medium pulse:	24 5			
Bearing Discrimination (Deg)	2,3 (6X), 1,5 (9X), 1,2 (12)	(), 2,3 (12S)	- Ineutum pulse: - long pulse:	2			
Bearing Accuracy (Deg)	< 1		Overall noise figure (nominal dB):	< 5 dB nominal			
Azimuth on-screen resolution (Deg)	0,1		Sector blanking:	Four different sectors to be set at time of installation			
RADAR PRESENTATION			ENVIRONMENTAL				
Relative Motion (RM)	Head Up, Course Up and North Up		Relative wind velocity	100 knots (According to IEC 62388)			
True Motion (TM)	Course Up and North Up			6 ft X-Band	9 ft X-Band	12 ft	12 ft
Off-centering	Up to 75% of range scale	in use				X-Band	S-Ban
Cursor	Polar and Geographical c	oordinates, continuously	Antenna type	End-fed-slotted wave guide			
	displayed when cursor is activated		Polarization	Horizontal			
TARGET TRACKING (TT)			Antenna length/swing circle (ft/mm)	6 / 1800	9/2650	12 / 3618	12/36
Tracking acquisition in background	Automatic, up to 2500 tai	rgets within 24NM	Gain (dB)	≥ 29	≥ 31	≥ 32.5	≥ 27
Presentation	Manual/Automatic, up to	100 targets	Horizontal beam width at -3 dB	1.3°	0.9°	0.7°	1,9
TARGET AIS			Vertical beam width at -3 dB	22°	22°	22°	24
AIS Capacity	Up to 6000 receivable tar	get messages	Horizontal side lobes (dB):				
activated.	ty, of which all of 300 can be			- 27	-27	-23	
	activated. AIS overflow mechanism of priority		- outside 10°	- 30	-30	-30	-30
I/O INTERFACES	Als over now mechanism	or priority	VSWR	Lower than 1	1.20		
VDR	DVI-D output to VDR. (Same resolution as Mon	itor output)	Rotation speed (RPM): - Standard - HSC	> 20 and > 41 > 40	D	> 20 N/A	> 20 > 40
Carial Darta			Maximum Wind resistance (knots)	100			40
Serial Ports	2 x IEC 61162-2 (AIS, GYR 4 x IEC 61162-1 (BAM inpu		De-Icer		Optionally available as unit upgrade heater kit		
Ethernets	3 x RJ45 Ports at 100Mbs						
USB	2 x USB 2.0						

GLOBAL SERVICE



Our Service and Support hotlines are available 24/7/365.

Comes with:

- 2 Year Warranty
- Extended Warranty Options
- Global Service Network

- 2 Year OnBoard Support*
- 24 Hour Replacement*

*Applies to certified vessels only

DISTRIBUTED BY

SUPPORT > Navico Americas +1 918 438 8669 / 855-241-3598 (Toll free) Navico Asia Pacific +64 9 925 4595 Navico EMEA +31 786 530 004

SALES ► Navico Americas +1 832 377 9578 sales.americas@navico.com Navico Asia Pacific +64 9 925 4500 sales.apacnz@navico.com Navico EMEA +44 1794 510 010 sales.emea@navico.com

