

CE

DATA SHEET



Watt and var meters, type WQ

- Self-contained meters
- Exchangeable scale (type WQ -x)
- Accuracy: Class 1.5
- High transient protection
- Compact design: Q96 and Q144



DEIF A/S · Frisenborgvej 33 · DK-7800 Skive Tel.: +45 9614 9614 · Fax: +45 9614 9615 info@deif.com · www.deif.com

Available types

Size	Scale deflection 90 °	Scale deflection 240 °
96 × 96 mm	WQ96-x	WQ96-c
144 × 144 mm	WQ144-x	WQ144-c

Construction

The meters type WQ consist of a moving coil movement and a built-in electronic watt or var transducer PCB, housed in a standard case.

The transducer PCB measures the power in a single-phase or three-phase network, converting the signal into a DC current which is fed to the moving coil instrument.

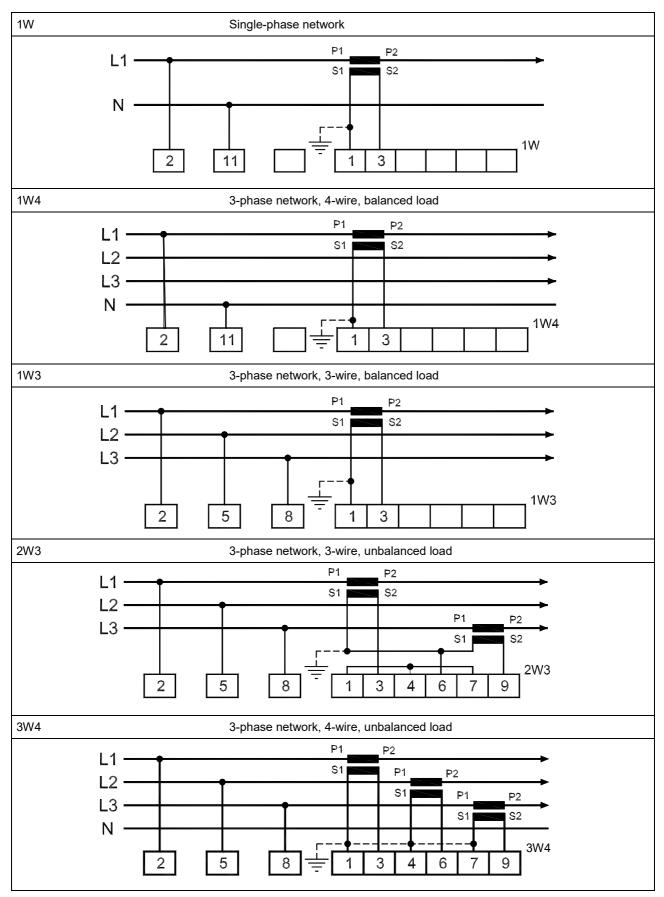
The watt and var meters type WQ are CE-marked for residential, commercial and light industry plus industrial environment.

Technical specifications

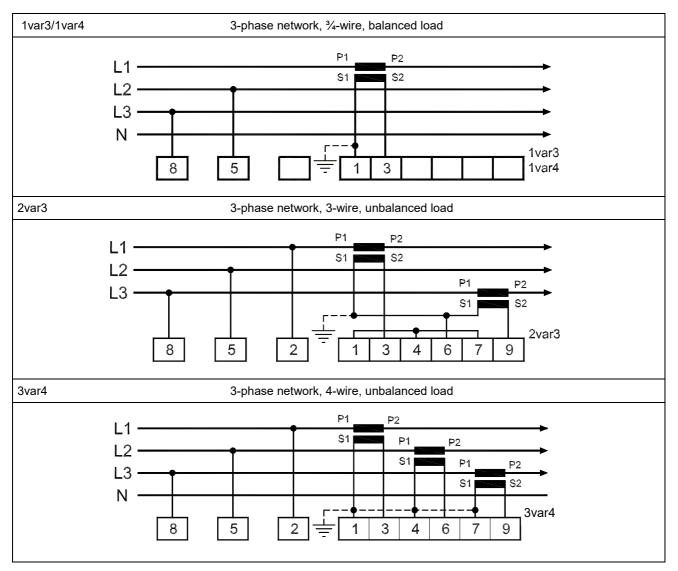
Accuracy:	Class 1.5 (-10 to <u>15 to 30</u> to 55 °C), to EN/IEC 60051
,	
Wave form distortion:	Does not affect the measurement for crest factor ≤2
Frequency:	45 to 65 Hz
Measuring current:	Direct or from current transformer -/1 A or -/5 A. Load <0.5 VA
Measuring voltage/supply:	100-110-115-127-220-230-240 V AC +/-20 % (all connections) 380-400-415-440-450 V AC +/-20 %, 480 V AC +10 %/-30 % (1W3, 2W3, 3W4, 1var3, 2var3 and 3var4). Max. 515 V derived from voltages with max. 300 V to earth (300 V – Cat. III/600 V Cat. II) Consumption: Max. 3 VA
Lowest measuring range: (for a given configuration)	Single-phased network: 0.5 × V × I Three-phased network: 0.5 × $\sqrt{3}$ × V × I
Highest measuring range: (for a given configuration)	Single-phased network: $1.2 \times V \times I$ Three-phased network: $1.2 \times \sqrt{3} \times V \times I$
Temperature:	-10 to 55 °C (nominal) -25 to 60 °C (operating) -40 to 65 °C (storage)
Temperature drift:	Typically, 0.15 %. Max. 0.2 % per 10 °C
Shock test:	To EN/IEC 60068-2-27 test Ea
	15 g - 6 times - 3 directions 50 g/6 ms 22 g/20 ms
Climate:	90 % RH to EN/IEC 60068-2-30 test Db
EMC:	To EN/IEC 61000-6-1/2/3/4
Test voltage:	2 kV - 50 Hz - 1 min. All circuits mutually and to earth
Materials:	All plastic materials are self-extinguishing to UL94 (V0)
Connections:	Max. 2.5 mm² (multi-stranded) Max. 4.0 mm² (single-stranded)
Protection:	Front: IP52 (IP54 on request), terminals: IP20, to EN/IEC 60529
Safety:	To EN/IEC 61010-1

Dala Sheel

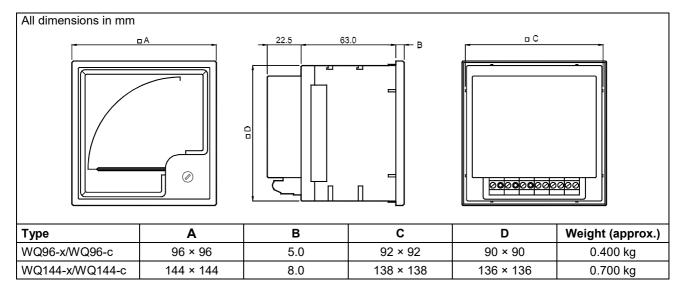
Connections • watt meters



Connections • var meters



Dimensions



Available variants

ltem no.	Variant no.	Variant description
2961610920	01	96-x (90 °) 1W-1W3-1W4-1var3-1var4 coupling
2961610920	02	96-c (240 °) 1W-1W3-1W4-1var3-1var4 coupling
2961610930	01	96-x (90 °) 2W3-3W4-2var3-3var4 coupling
2961610930	02	96-c (240 °) 2W3-3W4-2var3-3var4 coupling
2961611420	01	144-x (90 °) 1W3-1W4-1var3-1var4 coupling
2961611420	02	144-c (240 °) 1W3-1W4-1var3-1var4 coupling
2961611430	01	144-x (90 °) 2W3-3W4-2var3-3var4 coupling
2961611430	02	144-c (240 °) 2W3-3W4-2var3-3var4 coupling

Order specifications

Mandatory information					Additional options to the standard variant			
Item no.	Туре	Variant no.	Connection	Meas. range	Meas. current (CT)	Meas. voltage (VT)	Option	Option

Example:

Variants:

Mandatory information							Additional options to the standard variant	
Item no.	Туре	Variant no.	Connection	Meas. range	Meas. current (CT)	Meas. voltage (VT)	Option	Option
							Glass w/red	
							adjustable	
2961610920-01	WQ96 1W	01	3W4	0 to 10 MW	500/1 A	10 kV/100 V	pointer	

Note: When ordering a WQ meter for connection via a voltage transformer (VT), both primary and secondary of the VT must be stated as shown above.



DEIF A/S, Frisenborgvej 33 DK-7800 Skive, Denmark



Due to our continuous development we reserve the right to supply equipment which may vary from the described.

Tel.: +45 9614 9614, Fax: +45 9614 9615 E-mail: deif@deif.com, URL: www.deif.com